



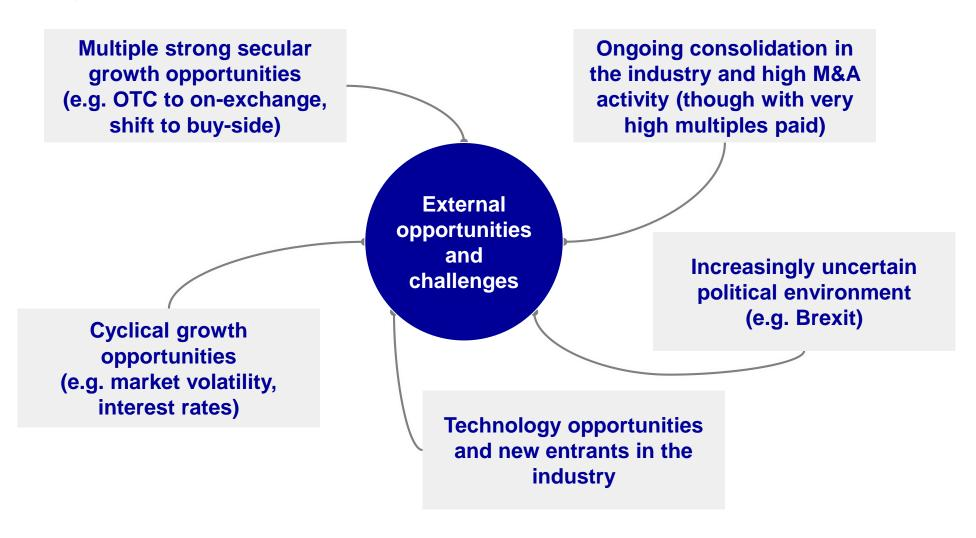
Barclays European Select Conference Gregor Pottmeyer, CFO

Sonoma, 14 June 2018

Deutsche Börse equity story

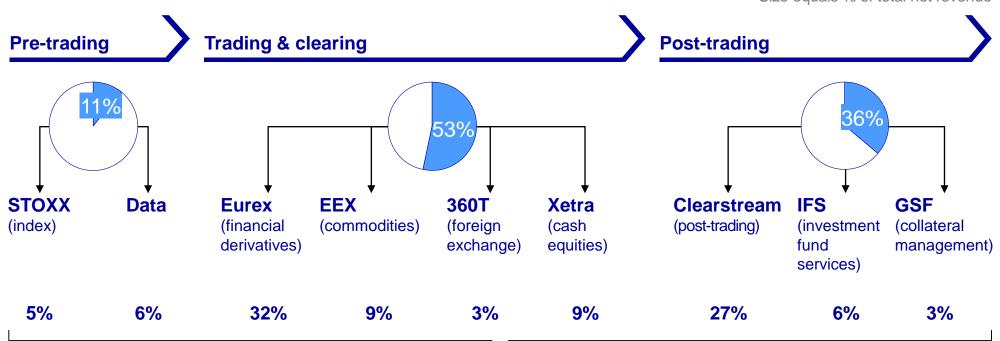
- Leading European capital markets infrastructure provider with global growth ambitions
- Nine business segments that cover the full capital markets value chain including:
 - Eurex, the largest European derivatives exchange
 - Clearstream, a leading post-trading services provider
 - Promising new businesses: EEX (commodities), 360T (foreign exchange), and IFS (investment fund services)
- Deutsche Börse follows a three pillar growth strategy:
 - Systematically execute secular and cyclical growth opportunities, capitalizing on key industry trends, political developments, and new client needs
 - Pursue a programmatic M&A agenda in five growth areas with a focused and disciplined approach
 - Invest in four key technologies to tap into new revenue opportunities and further increase the operating efficiency
- The company will efficiently manage operating cost to ensure scalability of the business model and will reduce its structural cost base to reinvest into growth and technology
- To ensure a successful execution, Deutsche Börse will streamline the organisation and strengthen the consequence management
- Dividend policy confirmed with payout between 40 to 60 per cent of net profit

Deutsche Börse operates in an environment with high dynamics, but very attractive opportunities



Deutsche Börse has a strong business portfolio that covers the full value chain

2017 net revenue
Size equals % of total net revenue



14 June 2018

- #4 exchange organisation globally by market capitalisation
- Nine diversified business segments covering the full capital markets infrastructure value chain
- €2.5 billion net revenue with 58% adjusted EBITDA margin in 2017

Growth programme "Roadmap 2020" built on three pillars

Strong organic portfolio

- Strong organic secular net revenue growth >5% across nine business segments
- Successful capturing of cyclical opportunities

as foundation



Programmatic M&A

14 June 2018

- Programmatic investment into selected growth areas
- Build scale in existing portfolio and help diversify
- Focused and disciplined approach



New technologies

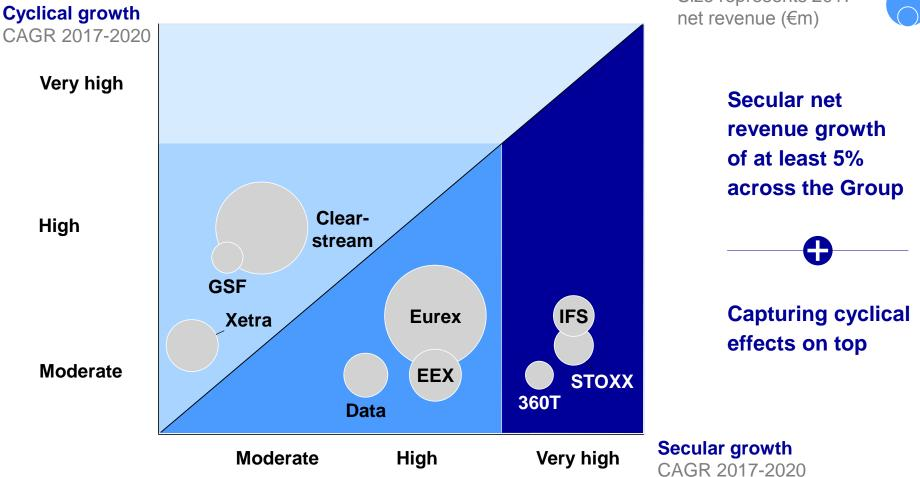
- Creation of growth opportunities
- Impact includes efficiency gains



Reduction of structural costs to fund growth and technology investments

- Increased investments in new technologies to tap into new revenue opportunities
- Further increase of the operating efficiency

Diversified organic portfolio with strong secular growth outlook

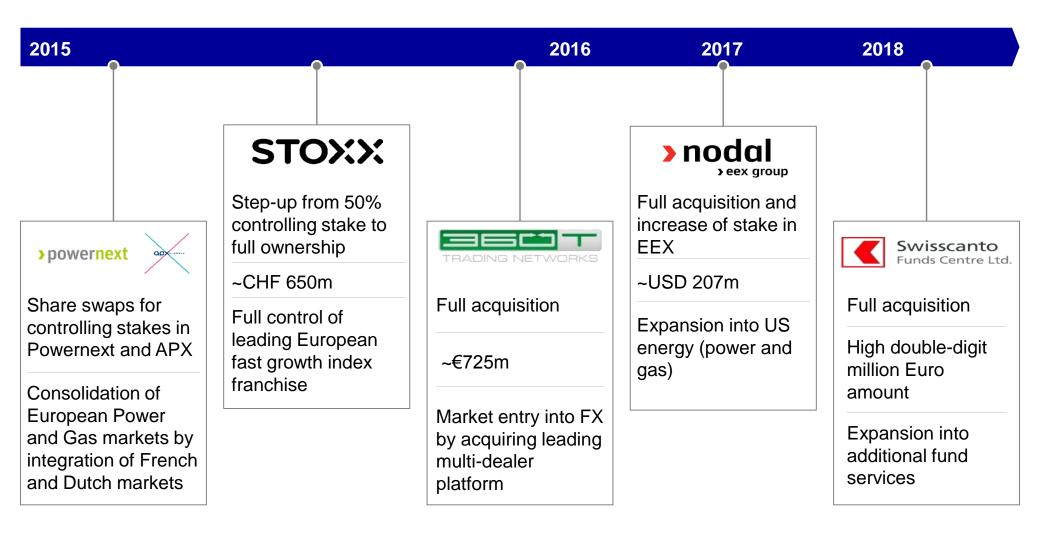


Size represents 2017



6

M&A was and will be an important contributor



We will follow a focused and disciplined M&A approach

A disciplined M&A approach ...

General

- Systematic opportunity screening
- Clear focus on defined areas
- Partnership formats as option
 (e.g. post-trading business in Asia)

Financial guidelines

- **ROIC >10%** after 3-5 years
- Cash accretive in general within year 1 – at the latest in year 3

... focused on five growth areas



We want to stay a leading technology provider by focusing on four key technologies ...

14 June 2018

Four transformational technology trends

DLT / blockchain

Distributed ledger technology /
blockchain creates new market
structures and allows adding products
onto existing structures

Big data / Advanced Analytics

Advanced analytics is both a revenue driver adding value to data, and an efficiency lever

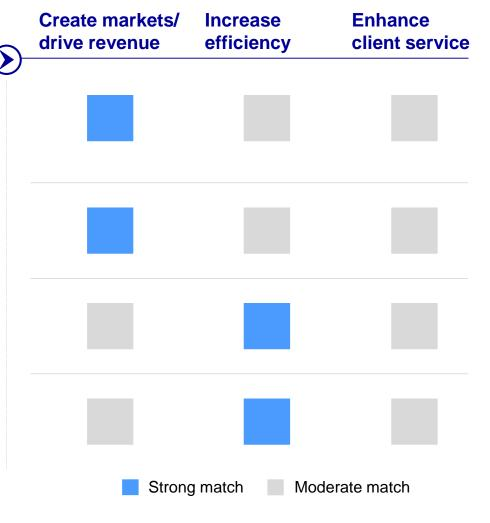
Cloud

Cloud and exposing of services via APIs is enhancing scalability and opening new platform business options

Robotics / automation / Al

Artificial intelligence and robotic process automation are key efficiency drivers for operations-heavy tasks

How Deutsche Börse will capitalise



... and are currently growing our capabilities in all four technologies

DLT / blockchain

Entering into phase II (from use cases to broader based application)

Big data / Advanced Analytics

Systematic monetisation of existing data across the Group

Cloud

New Executive Board member with extensive experience

Robotics automation / Al

Already identified potential to increase efficiency and capture savings in the double digit million Euro range

We will structurally improve our cost base to fund our growth and technology investments through two mechanisms

Allowed cost increase

Allowed increase at given scalability:

At 10 per cent net revenue growth operating cost can grow up to 5 per cent

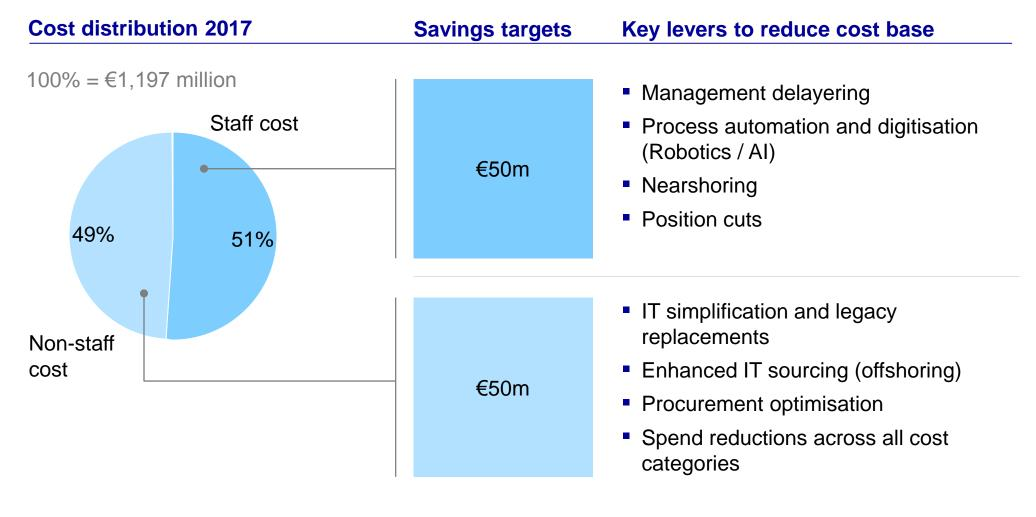


Shift in cost base

Shift by structurally improving productivity:

- Reduction of cost by €100 million by end of 2020 through reducing work force by ~350 FTE, thereof 50 managers, and reducing operating cost
- Re-investing in growth

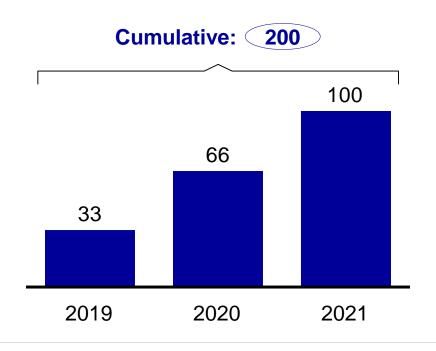
Key levers for structural cost savings split between staff and nonstaff cost



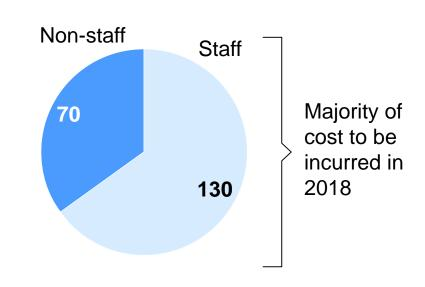
Savings of €100 million will be invested into growth and new technologies

Cost savings (€m)

Cost to achieve (€m)

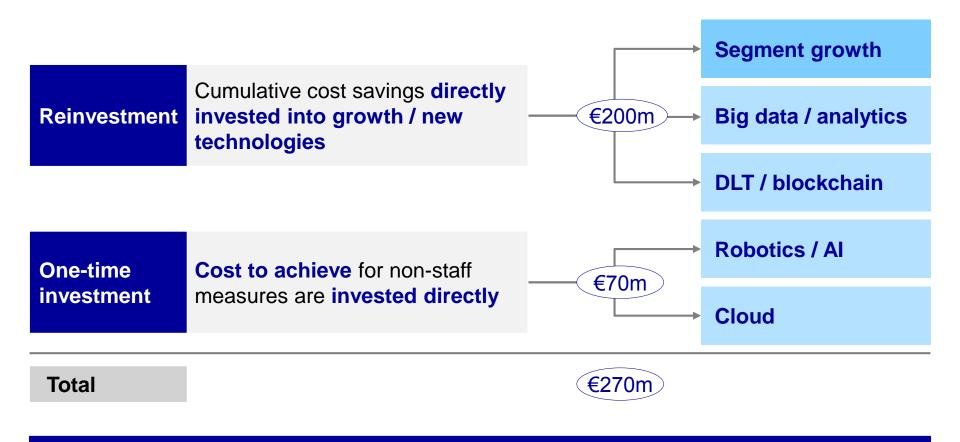


€100 million creates flexibility – if net revenue growth allows, savings will be reinvested



To achieve structural improvements a **one-time** investment of ~€200 million will be made

Cost savings and one-time investments for non-staff measures are reinvested into growth and efficiency



About 2/3 invested into growth, 1/3 into efficiency

Deutsche Börse will strengthen its execution discipline through four main levers

Description

- 1 Consequent realisation of secular growth
- Strong business segment heads established
- Business segment heads with full P&L responsibility

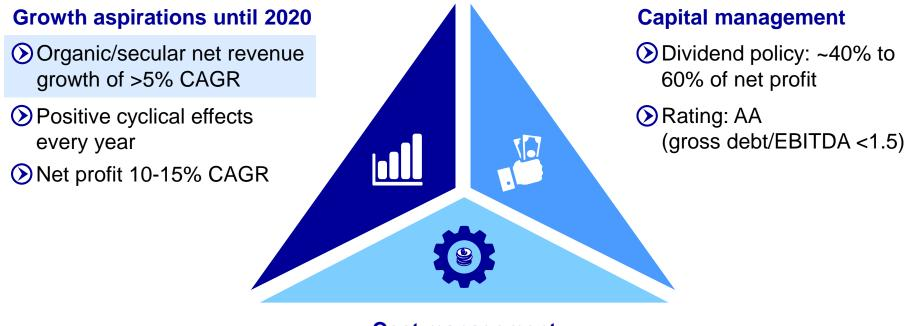
- New executive board members
- Clearer responsibilities
- Stronger business focus
- Stronger technology focus

- Professionalisation of key processes
- Upgrade M&A capabilities
- Systematic development of new technologies
- Tighter steering

Consequence management

- Strict consequence management including e.g.
 - Investment allowance
 - Personal compensation cuts

Mid-term financial targets are confirmed and made more specific with a clear ambition to achieve secular growth



Cost management

Scalable business model

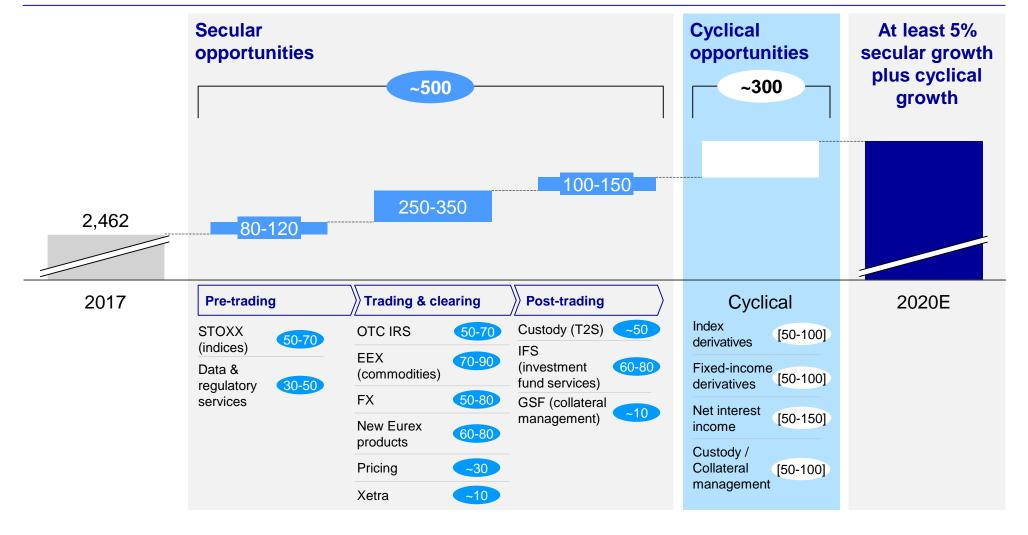
Net revenue: +5% — Costs: 0%

Net revenue: +10% — Costs: max. +5%

Including €100 million structural cost reduction by end of 2020 to finance growth

Deutsche Börse will grow strongly over the next years

Mid-term organic net revenue growth opportunities (€m)



18

Secular and cyclical growth opportunities across segments

			Growth expectation		
	Business segments	Net revenue 2017 (€m)	CAGR 2017-20 (incl. cyclical growth)	t/o secular growth	
Pre- trading	STOXX (index business)	128	>10%	Very high	
	Data	154	5-10%	High	
Trading & clearing	Eurex (financial derivatives)	796	>10%	High	
	EEX (commodities)	212	>10%	High	
	360T (foreign exchange)	67	>10%	Very high	
	Xetra (cash equities)	218	~5%	Moderate	
Post- trading	Clearstream (post-trading)	668	5-10%	Moderate	
	IFS (investment fund services)	138	>10%	Very high	
	GSF (collateral management)	82	5-10%	Moderate	
	Total	2,462			

Cyclical growth opportunities

	Description	Volatility	Interest rates	Net revenue impact 2020E (€m)
Eurex	a Increase of market volatility resulting in higher index derivatives activity	√		50-100
	b Expectation on future interest rates drives fixed income activity		√	50-100
Clear-	Net interest income directly correlated to ECB / US Fed rates		√	50-150
stream	d Higher net issuance of bonds if interest rates increase		√	50-100

14 June 2018

Balanced approach: capital allocation between growth and dividend distribution – confirmation of policy going forward

Rating

- Strong AA credit rating mainly because of post-trading business
- Gross debt to EBITDA required to be <1.5x

Dividend policy

- Payout between 40% to 60% of net profit
- Mid-term payout target ~50%

Excess cash

 Use includes M&A and potentially share buy-backs

Key performance indicators to measure success

>5% secular net revenue growth

Deutsche Börse will achieve at minimum 5% CAGR in secular net revenue until 2020 across the Group

10-15% net profit growth

Deutsche Börse will achieve a 10–15% CAGR in net profit until 2020

-€100m structural cost

Deutsche Börse will **reduce its structural cost** base by €100 million until end of 2020



Barclays European Select Conference

Disclaimer

Cautionary note with regard to forward-looking statements: This document contains forward-looking statements and statements of future expectations that reflect management's current views and assumptions with respect to future events. Such statements are subject to known and unknown risks and uncertainties that could cause actual results, performance or events to differ materially from those expressed or implied and that are beyond Deutsche Börse AG's ability to control or estimate precisely. In addition to statements which are forward-looking by reason of context, the words 'may, will, should, expects, plans, intends, anticipates, believes, estimates, predicts, potential, or continue' and similar expressions identify forward-looking statements. Actual results, performance or events may differ materially from those statements due to, without limitation, (i) general economic conditions, (ii) future performance of financial markets, (iii) interest rate levels (iv) currency exchange rates (v) the behaviour of other market participants (vi) general competitive factors (vii) changes in laws and regulations (viii) changes in the policies of central banks, governmental regulators and/or (foreign) governments (ix) the ability to successfully integrate acquired and merged businesses and achieve anticipated synergies (x) reorganisation measures, in each case on a local, national, regional and/or global basis. Deutsche Börse AG does not assume any obligation and does not intend to update any information contained herein.

No investment advice: This presentation is for information only and shall not constitute investment advice. It is not intended for solicitation purposes but only for use as general information. All descriptions, examples and calculations contained in this presentation are for illustrative purposes only.

© Deutsche Börse AG 2018. All rights reserved.