



Goldman Sachs European Financials Conference

Rome, 16 June 2015

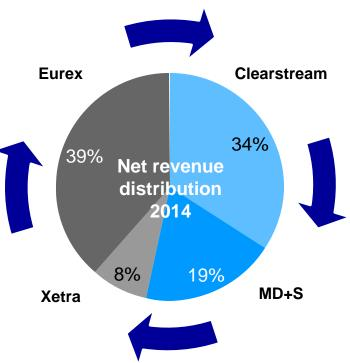
1

Strong Position In Each Reporting Segment With Increasing Focus On Cross-Divisional Themes

Eurex

- #1 derivatives market in Europe
- #3 derivatives market world-wide
- Best-in-class clearing and risk management offering with real-time capabilities
- OTC clearing offering to address new client needs
- Increasing commodities exposure through EEX Group (15% in Q1/15)
- Cash market in Europe's largest economy
- Stable market share in DAX® equities (~60-65%)
- European leader in ETFs
 ~1/3 market share

Clearstream



- Leading global post-trade provider with international and domestic business
- 2,500 clients in more than 110 countries hold around €13.2 trillion assets under custody
- Expansion of services with Global Liquidity Hub, Investment Funds, and TARGET2-Securities (T2S) offering
- High-quality data and leading European benchmark indices (STOXX®, DAX®)
- Superior exchange infrastructure, and reliable connectivity services
- MD+S on track to deliver net revenue growth from structural initiatives

Xetra

Market Data + Services (MD+S)

Business Model Of Deutsche Börse Serves As Role Model

		DEUTSCHE BÖRSE GROUP	CME Group A CME/Chicago Board of Trade Company	ICE	London Stock Exchange	NASDAQ OMX
Cash market	ıtra					
Derivatives market	Eurex/ Xetra					
Clearing						
Settlement	Clearstream					
Custody						
Collateral management						
Market data	Market Data + Services					
Indices						
Technology						

FY/2014 – Development Of Deutsche Börse Group Financials

Group

Net revenue

€2,043.0 million (+7%)

Operating costs¹

€1,068.8 million (+10%)

EBIT¹

€982.8 million (+3%)

Tax rate¹

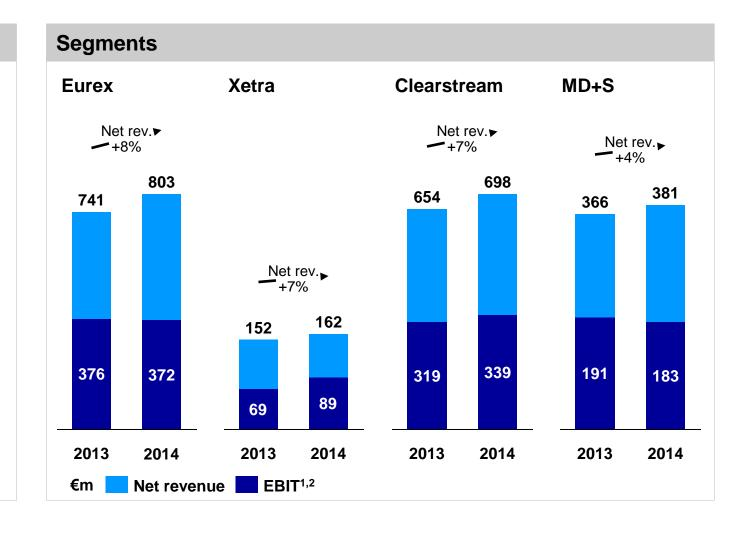
26% (stable)

Net income¹

€669.4 million (+5%)

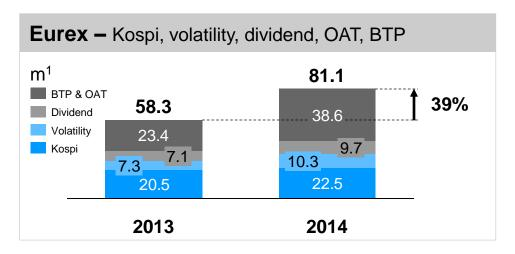
Earnings per share¹

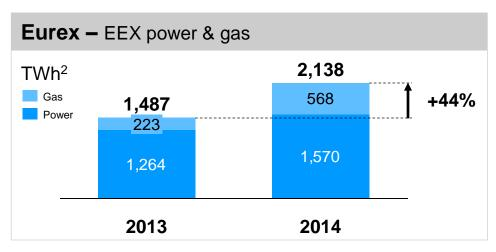
€3.63 (+5%)

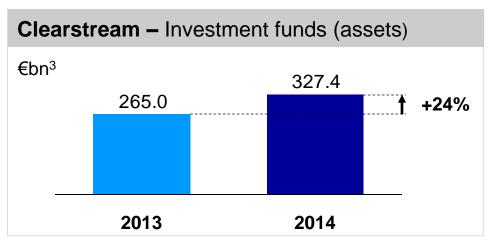


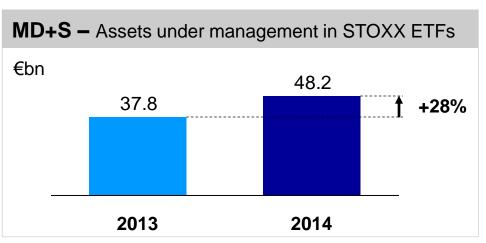
¹⁾ Adjusted for exceptional items

FY/2014 - Growth Areas Continued To Build Traction









¹⁾ Traded contracts

Power derivatives traded on European Energy Exchange (EEX), gas traded on Powernext (majority owned by EEX)

³⁾ Assets under custody in investment funds (part of total reported numbers); numbers do not yet include Citco assets

Q1/2015 – Development Of Deutsche Börse Group Financials

Group

Net revenue

€600.1 million (+16%)

Operating costs¹

€282.5 million (+16%)

EBIT¹

€319.2 million (+16%)

Tax rate¹

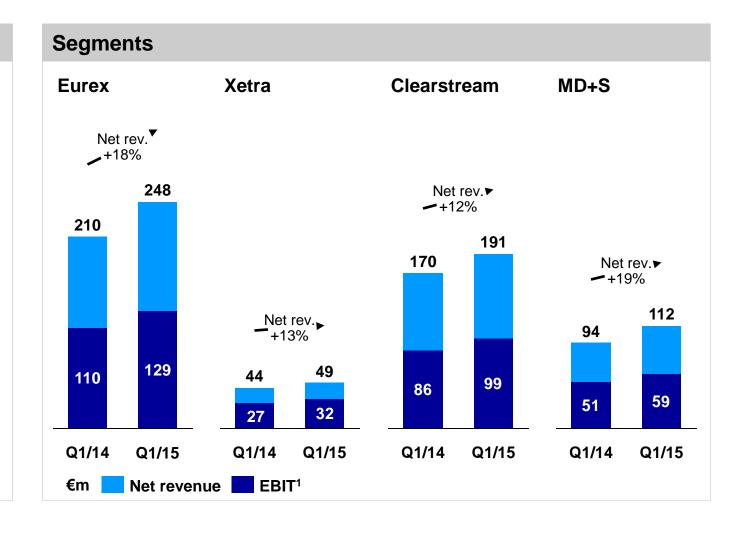
26% (stable)

Net income¹

€228.6 million (+24%)

Earnings per share¹

€1.24 (+24%)

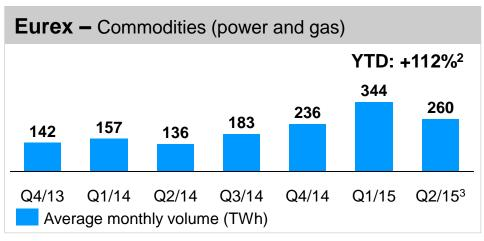


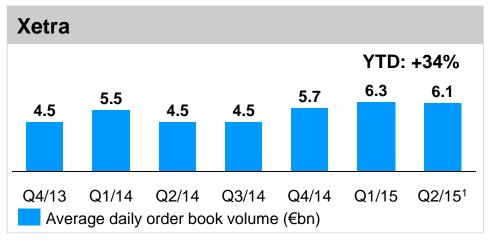
¹⁾ Adjusted for exceptional items

FY/2015 – Favourable Development Of Trading Activities







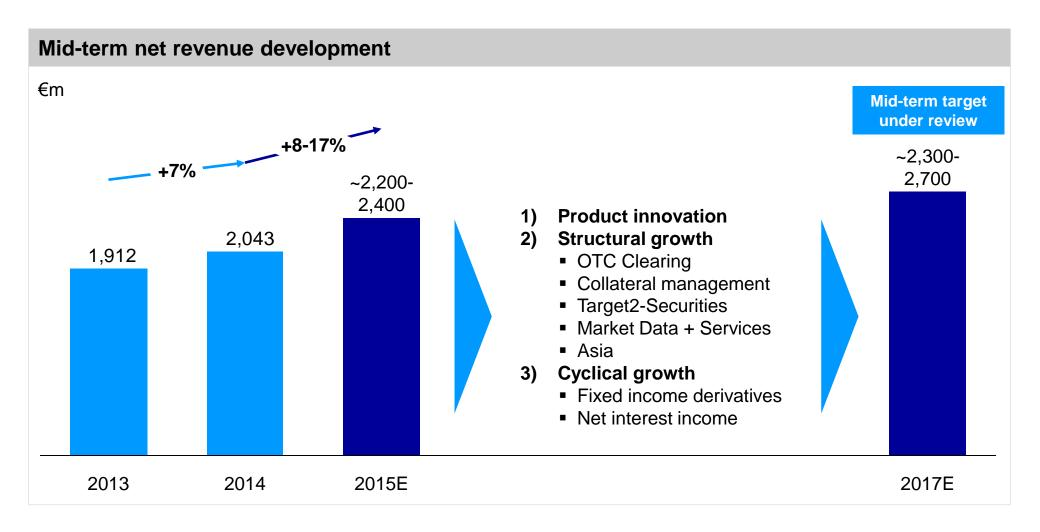


¹⁾ Until 10 June 2015

²⁾ Excluding consolidation effects: 87%

³⁾ Until May 2015

Net Revenue Fully On Track To Achieve Mid-Term Growth Target



Effective Cost Management And Attractive Capital Management Complement Expected Top-line Growth

Effective cost management

Three efficiency programs since 2007 compensated inflation and created flexibility to increase investments:

■ 2007-2010: €100 million

■ 2010-2012: €150 million

■ 2013-2016 (ongoing): €70 million

- As a result, business as usual costs have been relatively stable at around €1 billion like-for-like over the last 5 years
- Overall increase of operating costs since 2011 is a result of higher investments in growth and infrastructure, consolidation effects, and more recently the stronger US-Dollar

Attractive capital management



Capital management

- The capital management policy foresees a dividend pay-out ratio of 40 to 60 percent complemented by share buy-backs
- Both distribution components are subject to capital & rating requirements, investment needs and general liquidity considerations



Strong balance sheet

- Gross debt to EBITDA ratio stood at 1.2 in Q1/2015 (2014: 1.5)
- Solvency ratios in 2014: Clearstream 24% (2013: 26%), Eurex Clearing 28% (2013: 25%)



Strong rating profile

- Clearstream: AA (stable)
- Deutsche Börse AG: AA (stable)

Financial Calendar And Contact Details

Financial calendar

27 Jul 2015 Interim report Q2/2015

28 Jul 2015 Conference call Q2/2015

28 Oct 2015 Interim report Q3/2015

29 Oct 2015 Conference call Q3/2015

Contact details

Deutsche Börse AG

Investor Relations

Mergenthalerallee 61

65760 Eschborn

Germany

Phone: +49-(0) 69-2 11-1 24 33

Fax: +49-(0) 69-2 11-1 46 08

E-Mail: ir@deutsche-boerse.com

www.deutsche-boerse.com/ir_e



Goldman Sachs Conference

Disclaimer

Cautionary note with regard to forward-looking statements: This document contains forward-looking statements and statements of future expectations that reflect management's current views and assumptions with respect to future events. Such statements are subject to known and unknown risks and uncertainties that could cause actual results, performance or events to differ materially from those expressed or implied and that are beyond Deutsche Börse AG's ability to control or estimate precisely. In addition to statements which are forward-looking by reason of context, the words 'may, will, should, expects, plans, intends, anticipates, believes, estimates, predicts, potential, or continue' and similar expressions identify forward-looking statements. Actual results, performance or events may differ materially from those statements due to, without limitation, (i) general economic conditions, (ii) future performance of financial markets, (iii) interest rate levels (iv) currency exchange rates (v) the behaviour of other market participants (vi) general competitive factors (vii) changes in laws and regulations (viii) changes in the policies of central banks, governmental regulators and/or (foreign) governments (ix) the ability to successfully integrate acquired and merged businesses and achieve anticipated synergies (x) reorganization measures, in each case on a local, national, regional and/or global basis. Deutsche Börse AG does not assume any obligation and does not intend to update any forward-looking statements to reflect events or circumstances after the date of these materials.

No obligation to update information: Deutsche Börse AG does not assume any obligation and does not intend to update any information contained herein.

No investment advice: This presentation is for information only and shall not constitute investment advice. It is not intended for solicitation purposes but only for use as general information.

All descriptions, examples and calculations contained in this presentation are for illustrative purposes only.

© Deutsche Börse AG 2015. All rights reserved.